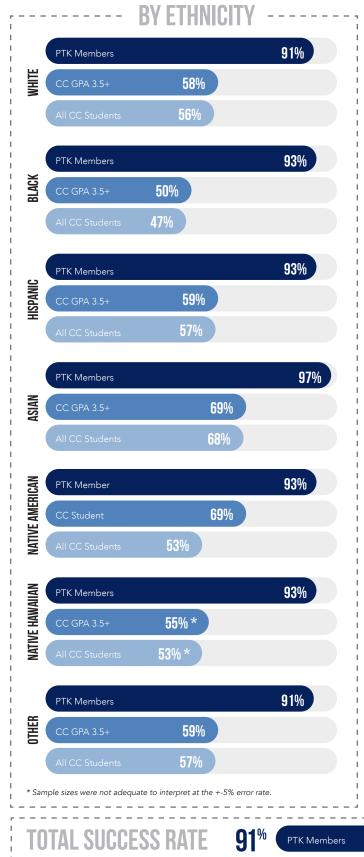
## ΡΗΙ ΤΗΕΤΑ ΚΑΡΡΑ HONOR SOCIETY

## PHI THETA KAPPA MEMBER COMPLETION AND TRANSFER



EQUITY PRO

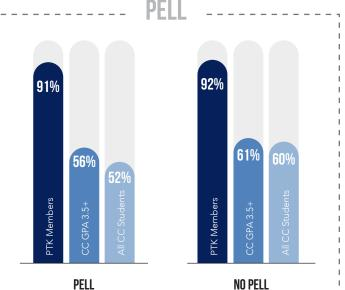
Success Rate, for all three groups, represents the percent of students completion of a degree of any kind, added to the percent of students still enrolled and persisting at the end of six years.

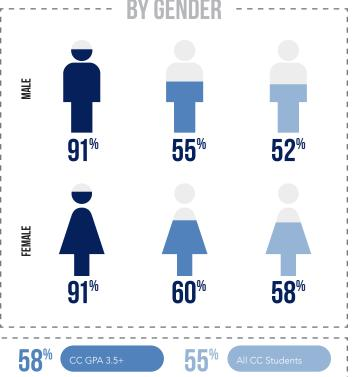




community college.

Students who begin their education at a community college.





Source: National Student Clearinghouse Degree Completion/Transfer Verification. National Student Clearinghouse Current Term Enrollment Report. U.S. Department of Education, National Center for Education Statistics, 2012/17 Beginning Postsecondary Students Longitudinal Study (BPS:12/17). Note: Phi Theta Kappa membership data based on cohort analysis for 2013-2017. Phi Theta Kappa data regarding Pell and non-Pell based on cohort analysis for 2000-2010 to achieve valid sample sizes. Please email any questions or inquiries to institutional.research@ptk.org.